

#### **Noncontact Displacement/Vibration Transducers**

**FK** series

Best solution for the measurement of shaft vibration, shaft position, rotating speed, eccentricity and differential expansion of a Rotating Machine.







## Sales SHINKAWA Electric Co., Ltd.

3rd FI. Shin-kojimachi Bldg.3-3 Kojimachi 4-chome, Chiyoda-ku, Tokyo 102-0083, Japan Tel:+81-3-3263-4417 Fax:+81-3-3262-2171 E-mail: InternationalSalesEU@shinkawa.co.jp Web: https://www.shinkawa.co.jp/eng/

## Manufacturing SHINKAWA Sensor Technology, Inc.

4-22 Yoshikawa-kogyodanchi, Higashihiroshima, Hiroshima 739-0153, Japan Tel: +81-82-429-1118 Fax: +81-82-429-0804 E-mail: info@sst.shinkawa.co.jp Web: https://www.sst-shinkawa.co.jp/

\* Specifications, outline drawings and other written information can be changed without notice.

\* When exporting Shinkawa products, permission may be required for export or service transactions, pursuant to the provision of the Foreign Exchange and Foreign Trade Act.
When re-exporting Shinkawa products, permission may be required from the US Department of Commerce, pursuant to the provision of the Export Administration Regulation (EAR).
Please contact our service representatives for further information.

Published in Apr.2024

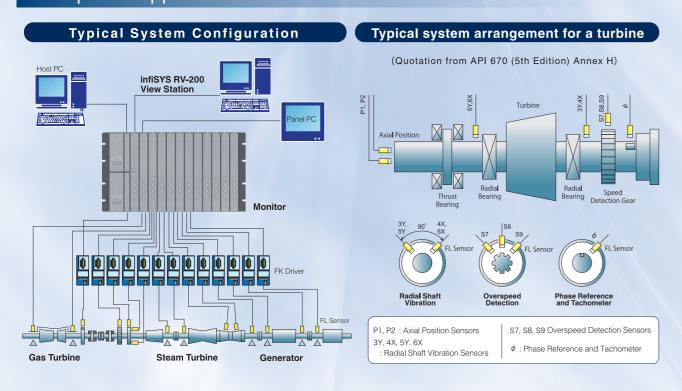
Suitable for measurements of shaft vibration, axial position, rotational speed, phase mark, eccentricity and differential expansion on small high speed rotating machinery to large turbines and compressors

FK series transducer is an eddy current displacement sensor and it can be applied for condition monitoring of critical machines in a plant.





### Example of Application



#### Features

Environmental friendly design

lead-free soldering, RoHS compliance and reduced footprint

Flexible mounting options

DIN-rail adaptor, 4-screw-cramp plate adaptor (to replace VK series and others)

Quality sensor with excellent environmental resistance

sensor without impact of oil droplets and oil mist can be installed in two machines in principle

- API Standard 670(5th Edition) compliant
- Intrinsically safe\*1, and marine certified (NK, LR, DNV)

\*1 Japan, North America, Europe, China, Korea etc.

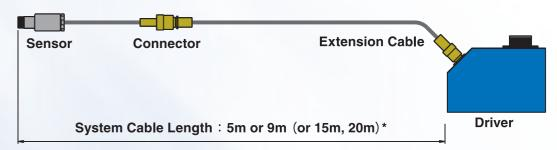
CE compliant

#### Applications

Condition monitoring of critical machines supported by journal bearings. Such as steam/gas turbines, generators, compressors and so on.



## FK System Configuration

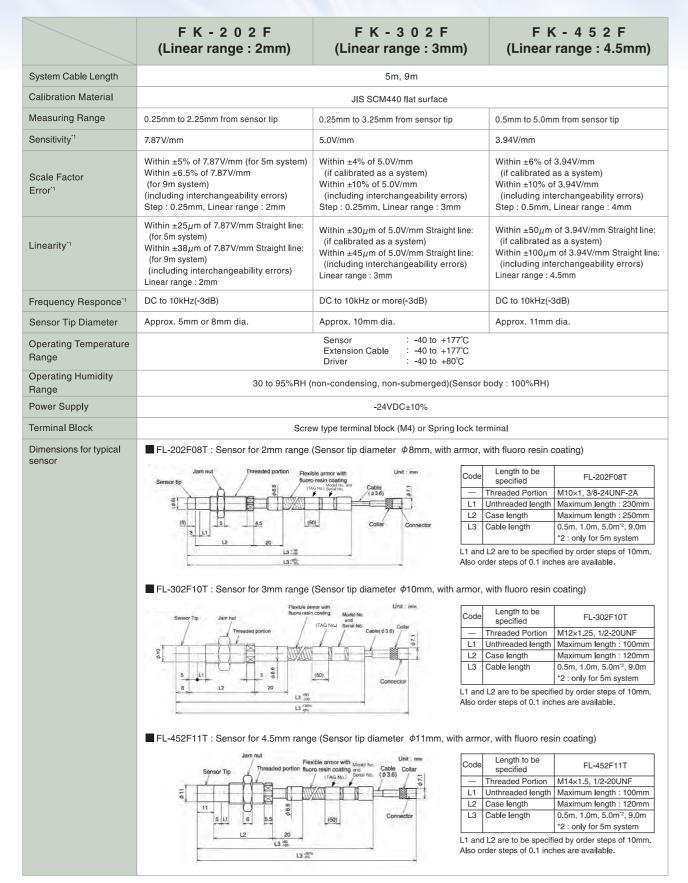


\* FK-152R : 15m or 20m FK-302F3 : 15m

 $o_1$ 

## **FK-Series**

#### Specifications



	F K - 6 0 2 F (Linear range : 6mm)	F K - 1 4 3 F (Linear range : 13.5	mm)		- 2 6 3 F range : 26mm)
System Cable Length	5m, 9m				
Calibration Material	JIS SCM440 flat surface				
Measuring Range	0.5mm to 6.5mm from sensor tip	3mm to 16.5mm from sensor tip		3mm to 29mm f	from sensor tip
Sensitivity*1	2.5V/mm	0.8V/mm		0.4V/mm	
Sensitivity Error*1	Within ±4%				
Linearity*1	Within ±70µm of 2.5V/mm Straight line: (if calibrated as a system) Within ±90µm of 2.5V/mm Straight line: (including interchangeability errors) Linear range : 6mm  Within ±200µm of 0.8V/mm Straight line: (if calibrated as a system) Within ±270µm of 0.8V/mm Straight line: (including interchangeability errors) Linear range : 13.5mm		Within $\pm 250 \mu m$ of 0.4V/mm Straight line: (if calibrated as a system) Within $\pm 400 \mu m$ of 0.4V/mm Straight line: (including interchangeability errors) Linear range: 26mm		
Frequency Responce*1	DC to 10kHz or more(-3dB)  DC to 200Hz or more(-3dB)				
Sensor Tip Diameter	Approx. 18mm dia.	Approx. 27mm dia.		Approx. 50mm	dia.
Operating Temperature Range	Sensor : -40 to +125°C Extension Cable : -40 to +125°C Driver : -40 to +80°C				
Operating Humidity Range	30 to 95%RH (non-condensing, non-submerged)(Sensor body : 100%RH)				
Power Supply	-24VDC±10%				
Terminal Block	Screw type terminal block (M4) or Spring lock terminal				
Dimensions for typical sensor		Astrono Melin Galler No. Galler (#3.6)  (7.60 No.) Senal No. Cathe (#3.6)  (#3.6) Connector	L1 L2 L3 L1 and	Length to be specified Threaded Portion Unthreaded length Case length Cable length L2 are to be specified er steps of 0.1 incl	FL-602F18T  M20×1.5, 7/8-14UNF  Maximum length: 80mm  Maximum length: 120mm  0.5m, 1.0m, 5.0m <sup>2</sup> , 9.0m  *2: only for 5m system ied by order steps of 10mm. hes are available.
		or with coating (TAG No.) Model No. Cobler (\$\phi 3.6) and Collar Serial No. Collar Serial No. Collar (\$50) L3.100 L3.100 L3.100 Connector Unit mm	Code L1 L2 L3 L1 and Also ord  Code L1 L2 L3 L3 L1	Length to be specified Threaded Portion Unthreaded length Case length Cable length L2 are to be specified er steps of 0.1 incl	FL-143F27T  M30×1.5, 1 1/4-12UNF Maximum length: 60mm  Maximum length: 100mm 0.5m, 1.0m, 5.0m², 9.0m *2: only for 5m system ied by order steps of 10mm. hes are available.  n coating)  FL-263F50T  M24×1.5, 1 -12UNF Maximum length: 100mm 0.5m, 1.0m, 5.0m², 9.0m *2: only for 5m system der steps of 10mm.

<sup>\*1</sup> The above specification apply at 25  $^{\circ}$ C with -24VDC power supply and load resistance 10k $\Omega$  and JIS SCM440 target.

 $o_3$ 

<sup>\*1</sup> The above specification apply at 25  $^{\circ}$ C with -24VDC power supply and load resistance 10k $\Omega$  and JIS SCM440 target.

# **FK-Series**

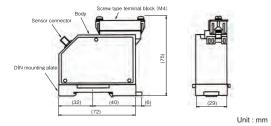
### Specifications (Long cable type)

	FK-152R (Linear range : 1.5mm)	FK-302F3 (Linear range : 3mm)			
System Cable Length	15m, 20m	15m			
Calibration Material	JIS SCM440 flat surface				
Measuring Range	0.25mm to 1.75mm from sensor tip	0.25mm to 3.25mm from sensor tip			
Sensitivity 1	7.87V/mm	5.0V/mm			
Scale Factor Error'	Within ±5% of 7.87V/mm (if calibrated as a system) Within ±10% of 7.87V/mm (including interchangeability errors) Step: 0.25mm, Linear range: 1.5mm	Within ±5% of 5.0V/mm (if calibrated as a system) Step : 0.25mm, Linear range : 3mm			
Linearity <sup>*1</sup>	Within $\pm 25\mu$ m of 7.87V/mm Straight line : (if calibrated as a system) Within $\pm 45\mu$ m of 7.87V/mm Straight line : (including interchangeability errors) Linear range : 1.5mm	Within $\pm 30\mu$ m of 5.0V/mm Straight line : (if calibrated as a system) Linear range : 3mm			
Frequency Response*1	DC to 7kHz or more(-3dB)	DC to 8kHz(-3dB)			
Sensor Tip Diameter	Approx. 8mm dia.	Approx. 10mm dia.			
Operating Temperature Range	Sensor : -40 to +177°C Extension Cable : -40 to +177°C Driver : -40 to +80°C				
Operating Humidity Range	30 to 95%RH (non-condensing, non-submerged) (Sensor body : 100%RH)				
Power Supply	-24VDC±10%				
Terminal Block	Screw type terminal block (M4) or Spring lock terminal				
Dimensions for typical	■ FL-152R08T : Sensor for 1.5mm range (Sensor tip diameter $\phi$ 8mm, with armor, with fluoro resin coating)				
sensor	P. S. or Said Thrown St. Community of the Community of th	Code Length to be specified FL-152R08T			
	(436)	- Threaded Portion M10×1, 3/8-24UNF-2A			
		L1 Unthreaded length Maximum length : 230mm L2 Case length Maximum length : 250mm			
		L2   Case length   Maximum length : 250mm   L3   Cable length   0.5m, 1.0m, 15.0m, 20.0m			
	3 L1 L2 20 L3 1/8	L1 and L2 are to be specified by order steps of 10mm. Also order steps of 0.1 inches are available.			
■ FL-302F10T : Sensor for 3mm range (Sensor tip diameter $\phi$ 10mm, with armor, with fluoro resin coating)					
	Flexible amore with Unit: mm				
	Sensor Tip Jam nut Ruoro resin coeling Modell No. and (TAG No.) Serial No. Cableté	Code Length to be specified FL-302F10T			
		— Threaded Portion M12×1.25, 1/2-20UNF			
		L1 Unthreaded length Maximum length : 100mm  L2 Case length Maximum length : 120mm			
	5 4 (50)	L3 Cable length 0.5m, 1.0m			
	C	Connector L1 and L2 are to be specified by order steps of 10mm.			
	8 L2 20 L3 300 Also order steps of 0.1 inches are available.				
		7.			

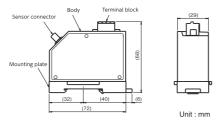
<sup>\*1</sup> The above specification apply at 25°C with -24VDC power supply and load resistance 10kΩ and JIS SCM440 target.

### FK Driver Outline Drawing/FW Extension Cable Outline Drawing

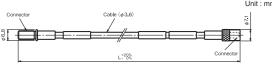
■ FK-□□□F□-1-1 (Screw type terminal block (M4))



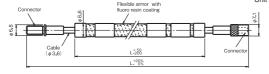
■ FK-□□□F□-1-2 (Spring lock terminal)



■ FW-□□□FL (Without armor)



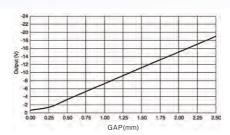
■ FW-□□□FT(With armor (With fluoro resin coating))



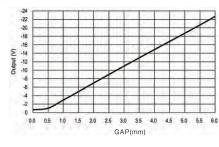
#### Characteristics Data (Target Material: SCM440 Flat Face Target Size: Triple Diameter or more of Sensor Tip)

**№** FK-302F

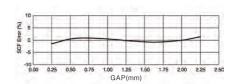
#### **► FK-202F**

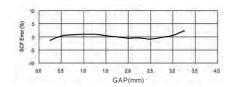


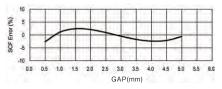


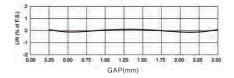


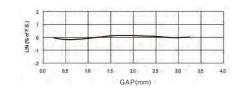
**№** FK-452F

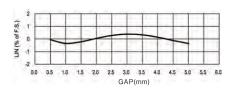




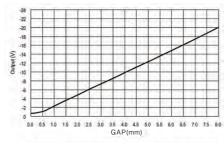








#### **► FK-602F**



#### **► FK-143F**

